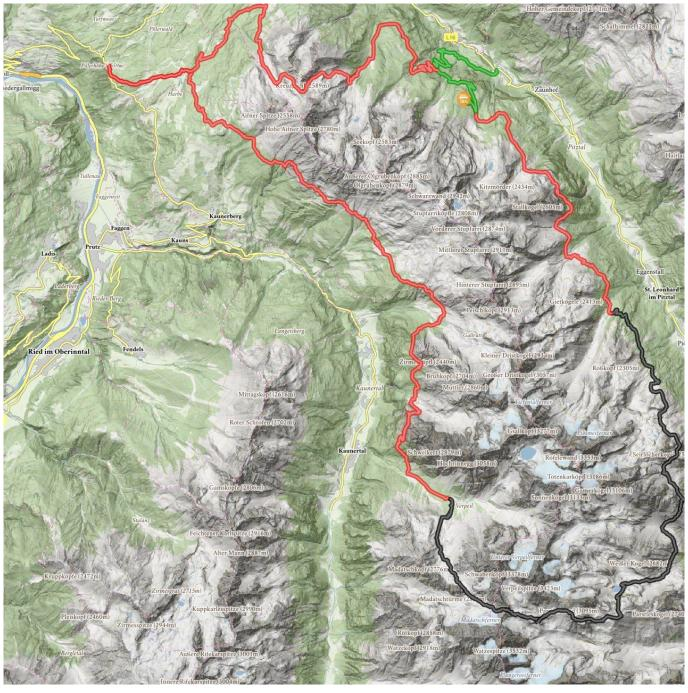
Kaunergrat Circular Route - 7 Days



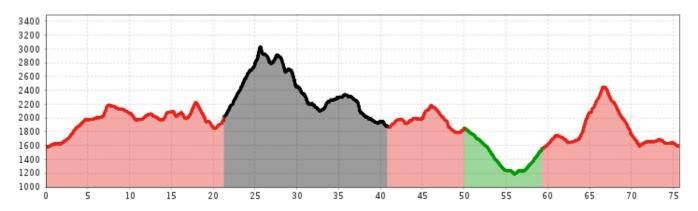








## Kaunergrat Circular Route - 7 Days





Starting point

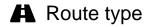
Naturparkhaus am Gachenblick

Finishing point

Naturparkhaus am Gachenblick

Path surface

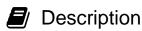
Almenwege, hochalpine Steige



Getting there

Circular hike

Nehmen Sie den Bus bis zum Naturparkhaus Kaunergrat.



DAY 1: ARRIVAL AND OVERNIGHT STAY IN WENNS / PILLER

DAY 2: NATURE PARK CENTRE AT GACHENBLICK - VERPEILHÜTTE

Hiking distance: ca. 20 km

Elevation gain ascent: ca. 1,400 m Elevation gain descent: ca. 950 m

Hiking time: NP Centre - Aifner Alm 1.5 hrs

Aifner Alm – Falkaunsalm 2.5 hrs Falkaunsalm – Gallruttalm 1 h Gallruttalm – Verpeilhütte 4 hrs

Total hiking time: 9 hrs Overnight stay: Verpeilhütte

Sights: Along the Dr Angerer high-level trail with magnificent views of the striking mountain silhouette of the Small and Large Dristkogel peaks and

the Gsallkopf peak. The wild and romantic Verpeilhütte.

Difficulty: average/red mountain path

DAY 3: VERPEILHÜTTE – KAUNERGRATHÜTTE

Hiking distance: ca. 5 km

Elevation gain ascent: ca. 1,100 m Elevation gain descent: ca. 250 m

Hiking time: Verpeilhütte - Madatschjoch 3.5 hrs

Madatschjoch - Kaunergrathütte 1 h

Total hiking time: 4.5 hrs

Overnight stay: Kaunergrathütte

Sights: Aperes Madatschjoch [ridge] on over 3,000 m and first view of the

Watzenspitze peak with its hanging glacier.

Difficulty: hard/black mountain path

DAY 4: KAUNERGRATHÜTTE - TIEFENTALALM / NEUBERGALM

Hiking distance: ca. 13 km
Elevation gain ascent: ca. 800 m
Elevation gain descent: ca. 1,600 m

Hiking time: Kaunergrathütte - Steinbockjoch 0.5 hrs

Steinbockjoch – Mittelberglesee 2 hrs Mittelberglesee – Neururer Berg 1 h Neururer Berg – Arzler Alm 3 hrs Arzler Alm – Tiefentalalm 1 h

Total hiking time: 7.5 hrs

If staying overnight at Piösmes the same hiking time applies as if staying overnight at Tiefentalalm.

If staying overnight at Neubergalm add 1 h to overall hiking time: 8.5 hrs. Overnight stay: Tiefentalalm or Neubergalm or accommodation in Piösmes. Sights: The beautiful Mittelberglesee [lake] has a rare turquoise colour and the beautiful high-level trail with panoramic views of the Hohe Geige peak and the Glaciers of Pitztal and Ötztal.

Difficulty: hard/black mountain path

## DAY 5: TIEFENTALALM / NEUBERGALM - SÖLLBERGALM

(accommodation in Wiese)
Hiking distance: ca. 8.7 km
Elevation gain ascent ca. 860 m
Elevation gain descent: ca. 870 m

Hiking time Tiefentalalm - Neubergalm 1 h

Neubergalm - Mauchele Alm 3 hrs

Mauchele Alm - Söllbergalm (no accomodation) 1 h

Total hiking time: 5 hrs

If staying overnight at Piösmes add 1 h ascent to Tiefentalalm.

If staying overnight at Neubergalm, hiking time to Söllbergalm only 4 hrs.

Descent to Wiese (district of St Leonhard), add ca. 1.5 hrs.

Transport from Söllbergalm to Wiese with Taxi Kirschner (+43 664 1448620)

Cost each way 50 Euros for 4 people; 10 Euros per person for more than 4 people.

Overnight stay: Accommodation providers in Wiese.

Sights: Ideal stopping place for a break below the Stallkogel peak with

beautiful panoramic views of Pitztal's Glacier world.

Difficulty: average/red mountain path

## DAY 6: BELOW SÖLLBERGALM – NATURE PARK CENTRE AT GACHENBLICK

Hiking distance: ca. 16 km

Elevation gain ascent: ca. 1,300 m Elevation gain descent: ca. 1,300 m

Hiking time: Below Söllbergalm - Strassbergalm Alm 2 hrs

Strassbergalm – Kreuzjoch 2.5 hrs Kreuzjoch – Kielebergalm 1.5 hrs Kielebergalm – NP Centre 1.5 hrs

Total hiking time: 7.5 hrs

Transport from your accommodation in Wiese to a place below the Söllbergalm with Taxi Kirschner (+43(0)664 1448620) Cost each way 50 Euros for up to 4 people; 10 Euros per person for more than 4 people. If you are not taking a taxi from Wiese to the place below the Söllbergalm, expect a hiking time of 1.5 hrs and 400 metres elevation gain.

Overnight stay: Piller or Wenns or departure

Sights: Fantastic viewpoint at Kreuzjöchl with deep views into the lower

Pitztal valley.

Difficulty: average/red mountain path

DAY 7: OVERNIGHT STAY WENNS / PILLER AND DEPARTURE

## Impressions









